# Solenoid valve 3/2 way N.C. Direct acting - Hose connection exhaust NSF Certified

31JP1XP1V12-ST0 ÷ 31JP1XR*V*23

### PRESENTATION:

Direct acting S.V. for interception of fluids compatible with the construction materials.

Minimum operational pressure is not required.

The materials used and the tests carried out ensure maximum reliability and duration.

USE: Vending

PIPES: G 1/8

5W - Ø 10

COIL: LBA 155°C (class F)
LBF - LBV 180°C (class H)

COIL HOUSING AND COIL FORMER MATERIAL ARE MADE BY 100% VIRGIN MATERIAL.

Max. allowable pressure (PS) 16 bar

Ambient temperature:

See coils catalogue page for its compatibility.



Gaskets	Tempe	erature	Medium		
<b>V</b> =FKM (fluoroelastomer)	- 10°C	+ 140°C	Water, air, steam		







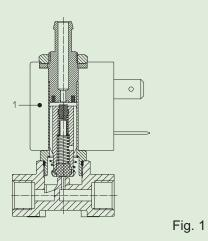
<b>Pipe</b> ISO 228/1	Code	Fig.	Max viscosity		Ø	Kv	Power	Pressure		
								min	M.O.P.D.	
100 220/1			cSt	°E	mm	l/mn	watt	bar	AC bar	DC bar
G 1/8	31JP1XP1 <b>V</b> 12-ST0	1	12	~ 2	1,2*	0,75	- 5	0	15	15
	31JP1XP1 <b>V</b> 12-T0 ●									_
	31JP1XR <b>V</b> 12	2								_
	31JP1XP1 <b>V</b> 23-ST0		37	~ 5	2,3*	1			5	5
	31JP1XP1 <b>V</b> 23-T0 ●	1				2,1				-
	31JP1XR <b>V</b> 23	2								



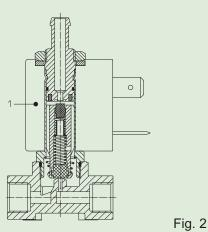
### Note

The "ODE" reserves the right to carry out technical and aesthetic modifications without prior notice.

<sup>\* 3</sup>rd way exhaust= Ø 1,7 mm | Max torque for fittings 1,5 Nm, coil nut assembly 2 Nm max; armature tube 4 Nm | Available also with coil Ex nA | The use of rigid sealings (Ruby or PTFE) usually implies a slight leakage, limited within 2scc/min at the pressure of 1 bar | For application with steam or with PS above the 16 bar, please consult our Technical Service| Available on request and with minimum quantities.







# MATERIALS:

PPS **Body** 

Armature tube (fig.1) Armature tube (fig.2) Stainless steel AISI series 300 Brass - UNI EN 12165 CW617N **Fixed core** Stainless steel AISI series 400 Plunger Stainless steel AISI series 400

Phase displacement ring (fig.1) Gold plated copper
Phase displacement ring (fig.2) Copper - Cu 99,9%
Spring
Stainless steel AISI series 300

Spring Seal

V=FKM Orifice PPS

On request:

Pg 9 or Pg 11 ISO 4400 Connector **Connector conformity** 

FEATURES:

**Electrical conformity** IEC 335

**Protection degree** IP 65 EN 60529 (DIN 40050)

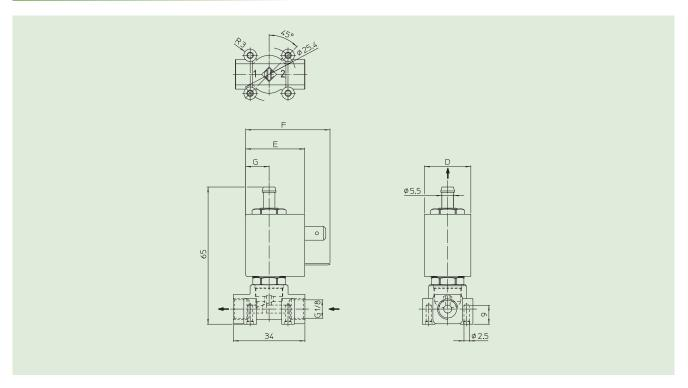
with coil fitted by connector.

# SPARE PARTS:

### 1. Coil:

See coils list

# **DIMENSIONS:**



0011	PC	WER ABSC	DIMENSIONS				
COIL TYPE	<b>&gt;</b>	Hold VA ~	Inrush VA ~	D mm	E mm	F mm	G mm
L	5	10	15	22	27,5	39,5	11